JATIT 2017

by Pulung Andono

Submission date: 01-Mar-2019 03:15PM (UTC+0700) Submission ID: 1085905502 File name: JATIT_2017.pdf (665.54K) Word count: 4305 Character count: 23092 Journal of Theoretical and Applied Information Technology 31st August 2017. Vol.95. No.16

© 2005 - Ongoing JATIT & LLS



ISSN: 1992-8645

www.jatit.org

NEW APPROACH IN COLOR DISTORTION REDUCTION IN UNDERWATER CORAL REEF COLOR IMAGE ENHANCEMENT BASED ON ESTIMATION ABSORPTION USING EXPONENTIAL EQUATION

¹PUJIONO, ¹PULUNG NURTANTIO ANDONO, ²EKO MULYANTO YUNIARNO, ²I KETUT EDDY PURNAMA, ²MOCHAMAD HARIADI

¹Department of Computer Science, Dian Nuswantoro University, Semarang, Indonesia

²Department of Electrical Engineering, Institut Teknologi Sepuluh Nopember, Surabaya, Indonesia

E-mail: ¹pujiono@dsn.dinus.ac.id, ¹pulung@dinus.ac.id, ²ekomulyanto@te.its.ac.id, ²ketut@te.its.ac.id, ²mochar@te.its.ac.id

ABSTRACT

Indonesia's coral reef shares 18% part of the world's coral reef. It is estimated that Indonesia's coral reef comprises of 51,000 km². It is estimated that 7% of coral reef is in very good condition, 33% good, 45% is damaged, and 15% poor. The color of coral reef indicates its health. One 46 ficulty to identify the original color of coral reef is that the color changes when it is taken out of water. Color distortion of an underwater image is caused by light spread and color change. Color spread occurs because some light beam is reflected and refracted by underwater environment, whereas underwater object color change is caused by different light wave when spreading in the water. This research proposes an exponential approach 30 enhance the appearance of coral reef in underwater 6 age. This approach restores the color constancy of red, green, and blue. The result is measured by using Peak Signal to Noise Ratio, and it gives PSNR value of 20.58. We concluded that exponential approach can enhance underwater coral reef color well.

Keywords: Coral Reef, Color Image Enhancement, Absorption, Color Constancy, Exponential Equation

1. INTRODUCTION

Indonesia is the biggest archipelago in the world. It has 81,000 km shoreline and more than 17,508 islands. Its coral reef comprises the width of 51,000 km2, sharing the portion of 51% of Asia's and 18% of the world's coral reef. 7% of coral reef is in very good condition, 33% good, 45% is damaged, and 15% poor [1] [2]. One indicator of coral reef health is the original color of coral reef. The difficulty to identify the original color of coral reef is that the color changes when it is taken out of water.

Generally, underwater image quality is very low because the incoming light in the water influenced underwater particles [3] [4] [5]. Two main causes of underwater image color distortion are light spread and color change . Color spread occurs because some light beam is reflected and refracted by underwater environment. Meanwhile, underwater object color change is caused by different light wave when spreading in the water. Red is absorbed nearly 100% under the water surface, while green and blue are penetrated deeper, thus green and blue dominate [6].

Another met[45] is called Unsupervised Colour Method [7], It is based on color correction in RGB and HSI color models. The result of this method shows that it is more efficient to eliminate bluish color and to enhance reddish color in underwater images.

Another approach is based estimates of absorption of light, polynomial approach can enhance underwater color image, the result of this approach approximates the color a color image on the surface of the water [3] [4] None of their proposed methods can eliminate color distortion that is caused by color spread and color change occurring simultaneously [8]. The color quality of coral reefs very low level of brightness due to environmental influences underwater became one of the problems in 17 s study.

In this paper we propose exponential equation approach to eliminate color distortion for underwater coral reef color image enhancement.

31st August 2017. Vol.95. No.16 © 2005 - Ongoing JATIT & LLS



ISSN: 1992-8645 <u>www.jatit.org</u> E-ISSN: 1817-3195

Two stages of the approach used, the first step of this approach is determining the equation of the relation between color intensity on the water surface and that in a certain depth. The second step is determining the function of color intensity absorption below the water surface by using least square method.

2. RELATED WORKS

Pujiono, et.al. [3] [4] proposed a polynomial approach based on the absorption of light to enhance the color of underwater. image. Two steps being taken are the first to determine the relationship between the intensity of the color on the surface of the water with the color at depth below the water surface, the second stage determines the absorption coefficient using least square. The results of this approach can enhance underwater color image as color images on the surface of the water. Implementation of polynomial approach can improve the color of coral reefs as approaching the original color or color on the surface of the water.

Pujiono, et.al [5] proposed exponential approch to enhance color of umderwater image. The results of this approach can enhance underwater color image just as its original color. Evaluated exponential approach measured by using Peak Signal to Noise Ratio yielding an average value of 19 11

Iqbal K, Salam RA. Osman A, and Talib AZ [6], In the underwater environment the level of clarity of an image degraded by the absorption and scattering of light, this causes a color will dominate the color. In an effort to improve color image underwater the proposed color-based approach in contrast stretching. There are two objective of this approach first c 10 rast stretching algorithm with RGB to match the color contrast in the image; second, saturation and intensity contrast stretcing HSI is used to improve the color of the actual and res 11 e lighting problems.

Iqbal K, Or19 yo M, James A, Salam RA and Talib AZ [7] Absorption and scattering of light in the underwater environment causing underwater image has low contrast ar 30 he color is not uniform thus affecting the quality of image processing under 25 er. In this paper, the proposed method of unsupervised color correction, wherein the method is based on the color balance, contrast correction RGB color model and contrast correction HSI color model. The results of this approach to efficiently reduce the intensity of blue color, increasing the intensity of red, improve lighting so improve underwater color image

Chong-Yi Li, et al [9], the effects of absorption scattering caused underwater and image degradation, so that the display and analysis of underwater images that do have limitations. The low contrast and color quality underwater images lowering the level of detection accuracy of underwater images and recognition of marine biology. Methods of improving the image of [35] underwater systematic algorithm using an underwater image dehazing and a contrast enhancement algorithm. Dehazing algorithms in principle to restore visibiltas and underwater color image, while contrast enhancement a 24 ithm based distribution histogram previous work to increase the contrast and brightness of colors underwater. There are two versions of the output generated from the proposed method, the first version in the form of color relatively original and natural as well as in accordance with the display while the version of the output of the two levels of contrast and brightness so high that it can be used to get more detailed information of the image underwater.

Miao Yang and Arcot Sowmya [10], the main purpose of underwater video capture is to evaluate the image quality under water. Currently there is no proposed metrics for evaluating color quality underwater imagery (UCIQE). Absorption and scattering characteristics underwater does 5 ot allow the application to directly measure the quality of underwater images of the underwater environment is different. This paper testing subjectively underwater image quality. The statistical distribution of the image pixel under water in the CIELAB color space associated with the subjective evaluation showed sharpness and correlates well with the subjective perception of image quality. The new metric approach UCIQE which is a linear combination of chroma, saturation and contrast for measuring non-uniform color, blur and low contrast. Experiments were performed to describe the performance metrics UCIQE and the ability to measure the results of image enhancement under water. Results of research conducted show there is good correlation metric UCIQE with a subjective me 38 opinion score.

Yan-Tsung Peng and Pamela C. Cosman [11] distortion of the color and lov 44 ntrast to the image of the underwater because light is scattered at 18 absorbed by the light propagates in the water. A depth estimation method based on image blur and the absorption of light used in Image Formation Model (IFM) to improve and enhance the image of

31st August 2017. Vol.95. No.16 © 2005 - Ongoing JATIT & LLS



ISSN: 1992-8645

www.jatit.org

E-ISSN: 1817-3195

the underwater. The proposed method can estimate more accurate depth underwater scene.

Yan-Tsung Peng, et al. [12] propose new approaches to improve the image of the underwater 34 of the image blur based on depth estimation. The experimental results show that the proposed method can result in increased underw17 pictures better in different lighting conditions compared to the repair method based on Image Formation Model (IFM).

Yaomin wang, et al. [13] currently one of the important and fundamental task in underwater research is improving the image of the under 4 nter. Approach the models and the virtual retina image quality assessment (IQA), where in the virtual retina model approach produces a high correlation with the human visual system and then make an adaptive image enhancement 4 ategy. The strategy for improving adaptive image taken with a kind of a no-reference image quality assessment based patch Discrete Cosine Transform (PDCT), which indicates whether the patch images are naturally uniform or not. The proposed approach to achieve great performance, effective and precision for underwater imagery

Guraksin et.al [14] und rwater image resolution and contrast is very low due to the absorption and scattering of light underwater, this cond 19 n causes one of the colors dominate the color. Underwater image enhancemen 43 pproach using differential evolution algorithm is able to reduce the effects of scattering and absorption of light in water. Sudhar et.al [15] Dark Channel Prior approaches with Contrast Limited Adaptive Histogram Equalization is used to improve underwater pictures have performance improves contrast and reduces noise underwater pictures.

Chiang, J.Y., and Chen, Y.C. [16], two major sources that cause a decrease in visibiltas and underwater image contrast is light scattering and discoloration. The scattering of light caused by light entering into the water is absorbed and reflected by particles of water while color changes due to the different wavelengths when light propagates in the water. Proposed WCID algorithm, where the algorithm is able to complete the scattering of light and color change and improve the contrast of colors underwater.

Andono, P.N., et al. [17] the quality of underwater image is one of the factors that determine the underwater image registration. Proposed a method of improving the image of the underwater use of adaptive filtering based on CLAHE using Rayleigh distribution. The result of applying this method increases by 41% for image registration using SIFT approach. Adaptize Clahe method can be an alternative solution to improve the performance of image registration underwater completed to manual contrast stretching

Hitam, M.S., Yussof, W.N.J.H.W, Awalludin, E.A., Bachok, Z [18] T123 ow quality of the image underwater due to the physical properties of the water medium. Proposed a new method that is mixture Contrast Limited Adaptive Histogram Equalization specifically dev 15 ped to enhance underwater color image. This method operates on RGB and HSV color models, and the results of both models are combined using the Euclidean norm. The results showed that the proposed approach can enhance the quality and image contrast underwater.

bt. Shamsuddin et. al. [19] Underwater imagery is a challenge in the world of photography due to the low resolution and a regular digital camera. The problems in underwater image as low level visibility, low lighting, light scattering and color change. In this study proposed two techniques to perform manual color correction is a technique and automation. Results of manual techniques more precise and effective way to perform color correction of underwater imagery.

Rai, R.K., Gour, P., and Singh B [20], Underwater object is not clearly visible because of the low contrast and light scattering, so the difficulty in performing object segmentation underwater. In this research object segmentation underwater, w24re underwater image quality improved by using Contrast Limited Adaptive Histogram Equalization and object segmentation is done by using the histogram thresholding. The results of this research is the method CLAHE able to increase the contrast and equalizes the histogram more efficiently. Beohar, R. and Sahu P [9] Difficulties in the analysis of objects underwater the image in the underwater because environment loses the defail of the object. In this paper used the method Contrast Limited Adaptive Histogram Equalization and 2D median filter to improve the image of the underwater and image segmentation using histogram tresholding for later analysis. The results of this research is the method CLAHE with 2D median filter not only improves the contrast but also equalizes the image histogram more efficiently

SwarnaLakshmi, R. and Loganathan, B [21] Environmental conditions underwater object color is distorted because the incoming light in tedifusi water and partly absorbed by the particles of color under water causing one color dominates the underwater object. The proposed method of feature extraction algorithms and color constancy, where

31st August 2017. Vol.95. No.16 © 2005 - Ongoing JATIT & LLS



ISSN: 1992-8645 <u>www.jatit.org</u> E-ISSN: 1817-3195

the results of this method can improve underwater color image

3. MATERIALS AND METHOD

3.1. Data Acquisition and Location

The data were taken in Karimunjawa islands. It is located in the north of Java island, Indonesia, at $5^{\circ} 49^{\circ} - 5^{\circ} 57^{\circ}$ South Latitude and $110^{\circ} 04^{\circ} - 110^{\circ}$ 40' East Longitude, as shown in Figure 1. Due to the natural diversity in Karimunjawa islands, based on the decree of Forestry Minister of Republic of Indonesia, it becomes natural conservation area [17].



Figure 1: Karimunjawa Island, Central Java, Indonesia

The coral reef images were taken by using Olympus Tough-8010 camera, with 1280X720 pixel resolution a 5 meter depth under the water surface, as shown in Fig. 2. The coral reef objects were taken in the form of videos. The researchers conducted three sessions of video taking, each session took 20-30 minutes to obtain videos with better quality. The videos were next converted into images to process the color enhancement.



Figure. 2: Data Acquisition 3.2. Exponential Equation

Exponential equation is an approach to determine the constancy of red, green, and blue in underwater image. This approach consists of two steps: first, determining the absorption function of color intensity on the water surface and the color intensity in a certain water depth; second, determining the absorption coefficient by using least square. According to Beer-Lambert law the exponential equation in underwater image color intensity can be stated as follows [5]:

$$I_{\rm fit} = I_{\rm g} \, q^{-\epsilon \rm fit} \tag{1}$$

where I_k , I_p are image color intensity in k depth and image color intensity on the water surface respectively, e^{-ck} is absorption function with c is absorption coefficient and k is depth at k

The image same second second




Figure 3. (a). water surface (b). 1 meter depth (c). 2 meter depth (d). 3 meter depth, (e). 4 meter depth (f). 5 meter depth

The images were taken from objects having basic colors of red, green, and blue (Figure 4).




Figure 4 : Basic color : Red, Green and blue

The basic colors were used to determine the value of average intensity of those colors (Table 1).

Table 1: The Value of RGB Color Intensity in each Depth

Denth (m)	50	Color	
Depth (m)	Red	Green	Blue
0	254.38	226.57	199.08
1	72.04	126.51	116.79

Journal of Theoretical and Applied Information Technology 31st August 2017. Vol.95. No.16

© 2005 - Ongoing JATIT & LLS

ISSN: 1992-8	645		www.jat	it.org E-ISSN: 1817-3195
2	47.8	160.39	140.64	- Figure 5 Image Extraction
3	78.86	162.81	143.51	
4	115.91	204.36	180.93	The process of enhancing underwater image color

41

177.94

By applying logarithm equation and minimizing with least square [5] [8]. in equation (1) and Table 1, the correlation between instensity of color on the water surface and a depth k for red, green, and blue can be obtained as follows:

83.37

5

$$I_{tr} = I_{er} e^{-0.9052R}$$
(2)

200.73

$$I_{ka} = I_{na} e^{-0.0897k}$$
(3)

$$I_{RR} = I_{RR} \, g^{-0.08/9R} \tag{4}$$

 I_{RB} 31 and I_{Rb} are image color intensities at k depth for red, green, and blue respectively, while Ipril pg 31 Ipp are color intensities on the water surface for red, green, and blue respectively, k is a depth.

Equation (2), (3), and (4) are exponential approach t 51 hance the image based on the color 13 stancy of red, green, and blue [5]. Given the intensity 13 red, green, and blue at k depth, therefore the intensity of red, green 13 d blue on the water surface can be determined. The intensity of red, green, and blue are the basic of an image. If the image color at k depth is identified, by using exponential the image color on the water surface can be determined.

4. EXPERIMENTAL AND RESULT

The coral reef images were taken in Karimunjawa. They are in the form of video file taken by using Olympus Tough-8010 with 1280 x 720 pixel resolution. The video file was then extracted into images. One of these images can be seen in Figure 5.



measured by using Mean Square Error (MSE) 11 Peak Signal to Noise Ratio (PSNR) method. Table 52 shows the average value of MSE and PSNR for Red, Green and Blue color respectively.

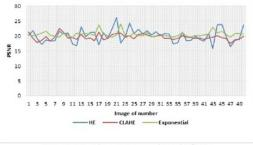
quality involved exponential equation approach. It was performed by using fifty Karimunjawa coral

reef 53mples. The result of exponential equation

Table 2: The Value of MSE a	and PSNR
-----------------------------	----------

Method	MSE			PSNR		
	Red	Green	Blue	Red	Green	Blue
HE	1342,73	587,05	553,88	17,85	21,12	21,40
CLAHE	992,38	649,76	613,98	18,39	20,14	20,38
Exponential Equation	3550,08	263,41	208,95	12,83	23,93	24,97

Figure 6, Show the average Peak Signal to Noise Ratio (PSNR) of Exponential approach, yielding the average value of Peak Signal to Noise 33 io is 20.58. This value is greater than that using Histogram Equalization (HE) and Contrast Limited Adaptive Histogram Equalization (CLAHE).





A histogram graphic of red, green, and blue color channels of the underwater image (Figure 7a) and image colors after exponential equation (Figure 7b). application The brightness enhancement of green and blue color channels after exponential equation application is relatively small compared to that of red color channel. This is because in 5 meter depth below the water surface red is mostly absorbed whereas green and blue are penetrated, and even dominate [18].

31st August 2017. Vol.95. No.16 © 2005 - Ongoing JATIT & LLS



E-ISSN: 1817-3195

www.jatit.org

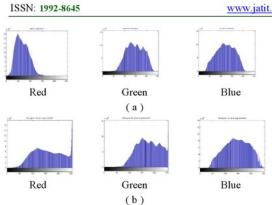


Figure 7: (a) histogram graphic of underwater image, (b) histogram graphic of image using exponential equation

The results of exponential equation are displayed in Fig. 8. Shows coral reef and fish image in 5 meter depth below the water surfaction which vellow dominates. By applying Histogram Equalization (HE) and Contrast Limited Adaptive Histogram Equalization (CLAHE) the coral reef is contrastingly dominated by purplish color, whereas by applying exponential equation the coral reef color appears similar to its color in the water depth with better brightness.

stone-like coral reef object is dominated by purplish color with fair contrast, while exponential approach gives a more natural color and better brightness to the object.






Underwater

Using HE









Using Exponential

31st August 2017. Vol.95. No.16 © 2005 - Ongoing JATIT & LLS



ISSN: 1992-8645

www.jatit.org

Figure 10 Presents coral 77 f color with relatively low contrast. By applying Histogram Equalization (HE) and Contrast Limited Adaptive Histogram Equalization (CLAHE) the coral reef is dominated by purplish color that is highly contrasting, and the color is also brighter despite purplish color domination. The exponential equation approach gives a color that is relatively similar to that in 5 meter depth with a fairly good brightness level despite hazy appearance.

5. CONCLUSION

This research proposes an exponential approach to enhance underwater coral reef color. This equation restores the color constancy of basic colors is red, green, and blue color. The first step of this approach is determining the equation of the relation between color intensity on the water surface and that in a certain depth. The second step is determining the function of color intensity absorption below the water surface by using least square method.

The result of export 47 ial equation approach is measured by using Peak Signal to Noise Ratio which results in PSNR value average of 20.58, this value is better than existing methods. It can be concluded that exponential equation approach can enhance the underwater image color better. A further research is necessary to improve coral reef color in more than 5 meter depth by applying other approaches that has better.

REFRENCES:

- A. Habibi, N. Setiasih and J. Sartin, "A Decade of Reef Check Monitoring : Indonesian Coral Reefs, Condition and Trends," in *The Indonesian Reef Check Network*, 2007.
- [2] A. D. Santoso and Kardono, "Teknologi Konservasi dan Rehabilitasi Terumbu Karang," *Jurnal Teknologi Lingkungan*, vol. 3, no. 9, pp. 121-126.
- [3] P. Pujiono, P. N. Andono, E. M. Yuniarno, I. K. E. Purnama and M. Hariadi, "Underwater Coral Reef Color Image Enhancement Based on Polynomial Equation," *International Review on Computer and Software*, vol. 11, no. 2, pp. 143-150, 2016.
- [4] P. Pujiono, E. M. Yuniarno, I. K. E. Purnama, M. H. Purnomo and M. Hariadi, "Mathematical Model for Underwater Color Constancy Based on Polynomial Equation," *Journal of Theoretical and Applied*

Information Technology, vol. 87, no. 1, pp. 159-166, 2016.

- [5] P. Pujiono, E. M. Yuffarno, I. K. E. Purnama and M. Hariadi, "A New Approach for Underwater Color Image Enhancement Based on Light A 21 ption Using Exponential Equation," *International Journal of Multimedia and Ubiquitous Engineering*, vol. 11, no. 11, 12 403-412, 2016.
- [6] I. Kashif, R. A. Salam, A. Osman and A. Z. Talib, "Underwater Image Enhancement Using an Integrated Colour Model," *IAENG International Journal of Computer Science*, 81. 4, no. 2, 2007.
- [7] K. Iqbal, M. Odetayo, A. James, R. A. Salam and A. Z. Hj. Talib, "Enhancing The Low Quality Images Using Unsupervised Colour Correction Method," in *IEEE International Conference on Systems Man and Cybernetics* (SMC), 2010.
- [8] Y. C. John and C. Ying-Ching, "Underwater Image Enhancement by Wavelength Compensation and Dehazing," *IEEE Transaction on Image Processing*, vol. 21, no. 4, pp. 1756-1769, 2012.
- [9] C.-Y. Li, J.-C. Guo, R.-M. Cong, Y.-W. Pan and B. Wang, "Underwater Image Enhancement BY Dehazing With Minimum Information Loss and Histogram Distribution Prior," *IEEE Transactions on Image Processing*, vol. 25, no. 12, pp. 5664 - 5677, 2016.
- [10] Y. Miad 23 d S. Arcot, "An Underwater Color Image Quality Evaluation Metric," *IEEE Transactions on Image Processing*, vol. 24, no. 12, pp. 6062 - 6071, 2015.
- [11] P. Yan-Tsung and C. C. Pamela, "Underwater Image Restoration based on Image Blurriness and Light Absorption," *IEEE Transactions on Image Processing*, vol. PP, no. 99, pp. 1-1, 2017.
- [12] F3 Yan-Tsung, Z. Xiangyun and C. C. Pamela, "Single underwater image enhancement using depth estimation based on blurriness," *IEEE International Conference on Image Processing* (*ICIP*), 2015.
- [13] W. Yaomin , C. Ruijie, RuiNian, H. Bo, L. Anfei , G. Jen-Hwa and L. Amaury, "Underwater image enhancement strategy with virtual retina model and image quality assessment," OCEANS 2016 MTS/IEEE Monterey, 2016.

31st August 2017. Vol.95. No.16 © 2005 - Ongoing JATIT & LLS

www.jatit.org



E-ISSN: 1817-3195

[14] 🚹 E. Guraksin, U. Kose and O. Deperlioglu,
"Underwater image enhancement based on
contrast adjustment via differential evolution
algorithm," in 2016 International Symposium
on INnovations in Intelligent SysTems and
Applications, Sinaia, Romania, 2016.

ISSN: 1992-8645

[15] N3 Sudhansu, S. K. Salman and C. P. Umesh, "Underwater Image Enhancement Based on Dark Channel Prior and Histogram Equalization," in *International Conference on Innovations in information Embedded and Communication Systems (ICIIECS)*, Coimbatore, Indi₂₇₇2016.

- Y. C. John, C. Ying-Ching and C. Yung-Fu,
 "Underwater Image Enahancement : Using Wavelength Compens. 49n and Image Dehazing (WCID)," *Lecture Notes in Computer Science*, vol. 6915, pp. 372-383, 2011.
- [17] P. N. Anono, I. K. E. Purnama and M. Hariadi, "Underwater Image Enhancement Using Adaptive Filtering For Enhanced SIFT-Based Image Matching," *International Journal of Theoretical and Applied Information Cochmology*, vol. 52, no. 3, pp. 273-280, 2013.
- [18] M. S. Hitam, W. N. J. Hj Wan Yussof, E. A. Awalludin and Z. Bachok, "Mixture Contrast Limited Adaptive Histogram Equalization for Underwater Image Enhancement," in International Conference on Computer Applications Technology (ICCAT), Sousee, 28 3.
- [19] N. bt Shamsuddin, W. F. bt Wan Ahmad, B. b Baharudin and M. K. b Mohd Rajuddin,
 39 gnificance Level of Image Enhancement," in *International Conference on Computer and Information Science (ICCIS)*, 2013.
- [20] K21 kumar Rai, P. Gour and B. Singh, "International Journal of Emerging 32 hnology and Advanced Engineering," *International Journal of Imerging Technology* and Advanced Engineering, vol. 2, no. 1, 2012.
- [21] S. R. and L. B., "An Efficient Underwater Image Enhancement Us 26 Color Constancy Deskewing Algorithm," *International Journal* of Innovative Research in Computer and Communication Engineering, vol. 3, no. 8, 2015.

[22] L. D. Paulo, R. Marickson, S. B. Silvia and F. M. C. Mario, "Underwater Depth Estimation and Image Restoration Based on Single Images," *IEEE Computer Graphics and Applications*, vol. 36, no. 2, pp. 24 - 35, 2016.

JATIT 2017

ORIGINALITY REPORT

ORIGINALI	ITY REPORT				
22 SIMILARI	% TY INDEX	% INTERNET SOURCES	22% PUBLICATIONS	% Student p	APERS
PRIMARY	SOURCES				
	Image Pr	nspired Optimiza ocessing Applica merica, Inc, 201	ations", Spring		1%
	Zhengxir Real-Tim Quality w	then, Junzhi Yu, ng Wu, Xi Fang, ne Advancement /ith GAN", IEEE I Electronics, 20	Li Wen. "Towa of Underwate Transactions	ards er Visual	1%
	Review c Techniqu	ngh, Vijay Kuma of Computationa ies", Archives of in Engineering,	I Dehazing Computation		1%
4	Xunfei Li "Underwa	Wang, Ruijie Cha u, Jen-Hwa Guc ater image enha tina model and i	o, Amaury Len ncement strat	idasse.	1%

virtual retina model and image quality assessment", OCEANS 2016 MTS/IEEE Monterey, 2016 5 Yang, Miao, and Arcot Sowmya. "An Underwater Colour Image Quality Evaluation Metric", IEEE Transactions on Image Processing, 2015.

1%

1%

- Ahmad Shahrizan Abdul Ghani, Nor Ashidi Mat Isa. "Underwater image quality enhancement through integrated color model with Rayleigh distribution", Applied Soft Computing, 2015 Publication
- Siaw-Lang Wong, Yong-Poh Yu, Nina Ann-Jin Ho, Raveendran Paramesran. "Comparative analysis of underwater image enhancement methods in different color spaces", 2014 International Symposium on Intelligent Signal Processing and Communication Systems (ISPACS), 2014 Publication

1%

Xingyu Chen, Zhengxing Wu, Junzhi Yu, Li Wen. "A Real-time and Unsupervised Advancement Scheme for Underwater Machine Vision", 2017 IEEE 7th Annual International Conference on CYBER Technology in Automation, Control, and Intelligent Systems (CYBER), 2017

1%

Publication

8

 N. Ani Brown Mary, Dharma Dejey.
 "Classification of Coral Reef Submarine Images and Videos Using a Novel Z with Tilted Z Local Binary Pattern (Z⊕TZLBP)", Wireless Personal Communications, 2017

9

11

13

Hou, Guo-Jia, Xin Luan, and Da-Lei Song. "A study on color model selection for underwater color image preprocessing", 2015 IEEE International Conference on Cyber Technology in Automation Control and Intelligent Systems (CYBER), 2015.

Ahmad Shahrizan Abdul Ghani, Nor Ashidi Mat Isa. "Underwater image quality enhancement through composition of dual-intensity images and Rayleigh-stretching", SpringerPlus, 2014 Publication

12 Guo, Jun-Kai, Chia-Chi Sung, and Herng-Hua Chang. "Restoration of underwater vision using a two-phase regularization mechanism", 2014 7th International Congress on Image and Signal Processing, 2014. Publication

Jianguo Liu, Xiaohui Yuan, Bill P. Buckles. "Breast cancer diagnosis using level-set statistics and support vector machines", 2008

1%

1%

1%

1%

30th Annual International Conference of the IEEE Engineering in Medicine and Biology Society, 2008

Publication

 Walysson V. Barbosa, Henrique G.B. Amaral, Thiago L. Rocha, Erickson R. Nascimento.
 "Visual-Quality-Driven Learning for Underwater Vision Enhancement", 2018 25th IEEE International Conference on Image Processing (ICIP), 2018 Publication

1%

1%

- 15 Dibya Jyoti Bora. "An Efficient Innovative Approach Towards Color Image Enhancement", International Journal of Information Retrieval Research, 2018
- Arpit Jadon, Akshay Varshney, Naman Govind Varshney, Mohd. Samar Ansari. "Simple and Efficient Non-Contact Technique for Resistor Value Estimation", 2018 International Conference on Communication and Signal Processing (ICCSP), 2018 Publication

17 "Internet Multimedia Computing and Service", <1% Springer Nature, 2018

Yan-Tsung Peng, Pamela C. Cosman.

"Underwater Image Restoration Based on Image Blurriness and Light Absorption", IEEE Transactions on Image Processing, 2017 Publication

- 19 Gur Emre Guraksin, Utku Kose, Omer Deperlioglu. "Underwater image enhancement based on contrast adjustment via differential evolution algorithm", 2016 International Symposium on INnovations in Intelligent SysTems and Applications (INISTA), 2016 Publication
- I Made Oka Widyantara, Wirawan, Gamantyo Hendrantoro. "Wyner-Ziv video coding with improved motion field using bicubic interpolation", 2011 2nd International Conference on Instrumentation, Communications, Information Technology, and Biomedical Engineering, 2011 Publication
- 21 Srividhya K., Ramya M.M. "Performance analysis of pre-processing filters for underwater images", 2015 International Conference on Robotics, Automation, Control and Embedded Systems (RACE), 2015 Publication
 - D P Wijayanti, E Indrayanti, H Nuryadi, S A Rintiantono, A Sabdono. "DNA barcode of of

22

<1%

<1%

<1%

Karimunjawa Archipelago ", IOP Conference Series: Earth and Environmental Science, 2018

23

Hitam, M. S., Wan Nural Jawahir Hj Wan Yussof, Ezmahamrul Afreen Awalludin, and Z. Bachok. "Mixture contrast limited adaptive histogram equalization for underwater image enhancement", 2013 International Conference on Computer Applications Technology (ICCAT), 2013. Publication

- Diksha Garg, Naresh Kumar Garg, Munish Kumar. "Underwater image enhancement using blending of CLAHE and percentile methodologies", Multimedia Tools and Applications, 2018 Publication
- Yilu Guo, Hongbo Liu, Yao Chen, Waqar Riaz et al. "Color restoration method for underwater objects based on multispectral images", OCEANS 2016 - Shanghai, 2016 Publication
- Pooja Honnutagi, V D Mytri, Y S Lalitha. "A Review on Fusion Strategy based on Underwater Image Enhancement", 2018 Second International Conference on Electronics, Communication and Aerospace

<1%

Technology (ICECA), 2018

Publication

A. Bindhu, O. Uma Maheswari. "Under water image enhancement based on linear image interpolation and limited image enhancer techniques", 2017 Fourth International Conference on Signal Processing, Communication and Networking (ICSCN), 2017 Publication

 Jisong Bai, Yongjie Pang, Qiang Zhang, Yinghao Zhang. "Underwater Image Segmentation Methods Based on MCA and Adaptive Level Set Evolution", 2016 3rd International Conference on Information Science and Control Engineering (ICISCE), 2016 Publication

29 Zhigang Ling, Jianwei Gong, Guoliang Fan, Xiao Lu. "Optimal Transmission Estimation via Fog Density Perception for Efficient Single Image Defogging", IEEE Transactions on Multimedia, 2017 Publication

30

"MultiMedia Modeling", Springer Nature, 2018
Publication

31 Mohua Zhang, Jianhua Peng. "Underwater Image Restoration Based on A New <1%

<1%

<1%

Underwater Image Formation Model", IEEE Access, 2018

Publication

32 Journal of Modelling in Management, Volume <1% 11, Issue 1 (2016) Publication

33 Xueyan Ding, Yafei Wang, Jun Zhang, Xianping Fu. "Underwater image dehaze using scene depth estimation with adaptive color correction", OCEANS 2017 - Aberdeen, 2017 Publication

- Xueyan Ding, Yafei Wang, Zheng Liang, Jun Zhang, Xianping Fu. "Chapter 47 Towards Underwater Image Enhancement Using Super-Resolution Convolutional Neural Networks", Springer Nature, 2018 Publication
- Chong-Yi Li, Ji-Chang Guo, Run-Min Cong, Yan-Wei Pang, Bo Wang. "Underwater Image Enhancement by Dehazing With Minimum Information Loss and Histogram Distribution Prior", IEEE Transactions on Image Processing, 2016 Publication

<1%

<1%

36

Ralph Thomas, Julius Tou. "Evolution of Heuristics by Human Operators in Control Systems", IEEE Transactions on Systems

Science and Cybernetics, 1968 Publication

Shu Zhang, Ting Wang, Junyu Dong, Hui Yu. "Underwater image enhancement via extended multi-scale Retinex", Neurocomputing, 2017 Publication

image restoration using scene ambient light differential", 2016 IEEE International Conference on Image Processing (ICIP), 2016 Publication	<1%
	differential", 2016 IEEE International Conference on Image Processing (ICIP), 2016

39	"Geo-Spatial Knowledge and Intelligence", Springer Nature, 2017	<1%
	Publication	

40	"Computing, Communication and Signal Processing", Springer Nature, 2019 Publication	<1%
----	---	-----

- 41 Munish Kumar, Simpel Rani Jindal. "Fusion of RGB and HSV colour space for foggy image quality enhancement", Multimedia Tools and Applications, 2018 Publication
- Ritu Srivastava, M.N. Kamalasanan, Gayatri Chauhan, Arunandan Kumar, Priyanka Tyagi, Amit Kumar. "Chapter 2 Organic Light Emitting Diodes for White Light Emission", InTech, 2010 Publication

Yuan Zhou, Qiong Wu, Kangming Yan, Liyang Feng, Wei Xiang. "Underwater Image Restoration Using Color-Line Model", IEEE Transactions on Circuits and Systems for Video Technology, 2018

 Keming Cao, Yan-Tsung Peng, Pamela C.
 Cosman. "Underwater Image Restoration using Deep Networks to Estimate Background Light and Scene Depth", 2018 IEEE Southwest Symposium on Image Analysis and Interpretation (SSIAI), 2018

45 Kashif Iqbal, Michael Odetayo, Anne James, Rosalina Abdul Salam, Abdullah Zawawi Hj Talib. "Enhancing the low quality images using Unsupervised Colour Correction Method", 2010 IEEE International Conference on Systems, Man and Cybernetics, 2010 Publication

Guanying Huo, Ziyin Wu, Jiabiao Li. "Underwater Image Restoration Based on Color Correction and Red Channel Prior", 2018 IEEE International Conference on Systems, Man, and Cybernetics (SMC), 2018 Publication

43



<1%

<1%

Processing", Springer Nature America, Inc, 2019

Publication

48 Muldi Yuhendri, Mochammad Ashari, M H Purnomo. "Linear Quadratic Regulator design for modular matrix converter using Genetic Algorithm", 2011 IEEE 3rd International Conference on Communication Software and Networks, 2011 Publication

<1%

<1%

49 Amal AbuNaser, Iyad Abu Doush, Nahed Mansour, Sawsan Alshattnawi. "Underwater Image Enhancement Using Particle Swarm Optimization", Journal of Intelligent Systems, 2015 Publication

- 50 "Advanced Manufacturing and Automation VIII", <1% Springer Nature, 2019 Publication
- Yafei Wang, Xueyan Ding, Ruoqian Wang, Jun Zhang, Xianping Fu. "Fusion-based underwater image enhancement by wavelet decomposition", 2017 IEEE International Conference on Industrial Technology (ICIT), 2017 Publication



optical spectrum hyperspectral scene simulation", Proceedings. 2005 IEEE International Geoscience and Remote Sensing Symposium, 2005. IGARSS '05., 2005 Publication

53

"Advances in Multimedia Information Processing – PCM 2018", Springer Nature America, Inc, 2018

<1%

<1%

Exclude quotes Off

Exclude bibliography On

Exclude matches Off